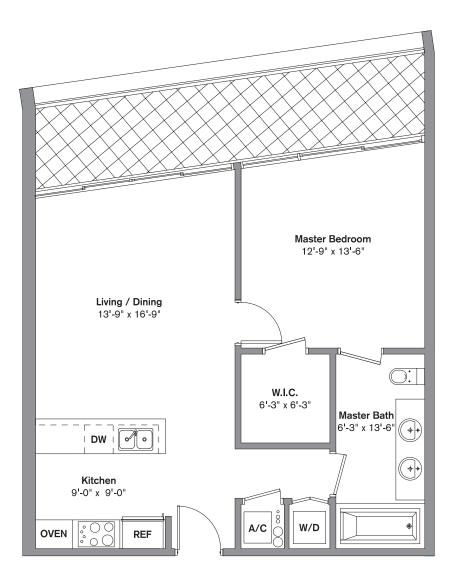
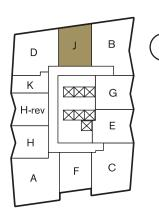
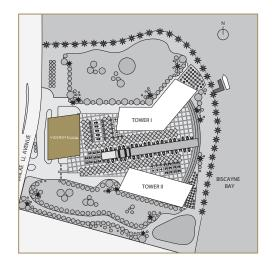
RESIDENCE UNIT J

1 Bedroom / 1 Bath Total: 790 SF







Stated dimensions are measured to the exterior boundaries of the exterior valls and the centerline of interior demising walls a discussion of the dimensions that would be determined by using the description and definition of the "Unit" set forth in the Declaration (which generally only includes the interior airspace between any cutous. Accordingly, the area of the actual room will typically be and well are generally taken at the greatest points of each given room (as if the room were a perfect rectangle), without regard or any cutous. Accordingly, the area of the actual room will typically be and well are generally taken at the greatest points of each given room (as if the room were a perfect rectangle), without regard or any cutous. Accordingly, the area of the actual room will typically be and well are generally taken at the greatest points of each given room (as if the room were a perfect rectangle), without regard or any cutous. Accordingly, the area of the actual room will typically be and well are generally taken at the greatest points of each given room (as if the room were a perfect rectangle), without regard or any cutous. Accordingly, the area of the actual room will typically be and the component of the cutous of the actual room will typically be and the cutous of the actual room will typically be are generally taken at the greatest points of each given room (as if the room were a perfect rectangle), without regard or any cutous. Accordingly, the area of the actual room will typically be area of the actual